FACULTY OF MI	ALBERTA EDICINE & DENT	ISTRY		Meeting Minutes					
Committee	FoMD Facu	ılty Council							
	Dr. B Hemmelg As per list attac								
Members:	Attendez List Nov 16 2021.pdf	nted by those faculty members member present.	Time:	4:00pm					
Called to Order:	4:02pm		Location:	Via Zoom					
Guests	None		Scribe:	Erin Neil					
Approval of agenda	Approved by co	onsensus with no additions.							
Approval of previous meeting Minutes		Date: September 21, 2021 AOVED by L. Sonnenberg and SECONDED by G. Rayat to approve the minutes as circulated. ALL IN FAVOUR. CARRIED.							
Meeting Attachments:	All attachments	ents provided via email November 2, 2021							
Торіс		s	Summary				Status		
1. Business Arising		Introduction of new Faculty has historically b venue to introduce new Faculty.	een done at Facu	lty Council – further discussions with F	OMD leadership to determ	ine the best			
 Dean's Report Dr. B. Hemmelgarn provided update: At the last Faculty Executive Courwith respect to the College of Heat 1 Deans Report. pair 				eta Cummings and Susan Lynch provide	ed an overview of where th	iings are at			
3. Vice Dean Education	n								
a. Update Dr. S. Schipper presented: 2 Ches of 2021Fall Graduards.pdf Motion: That Faculty Council approve the p			roposed 2021 Fall	Graduands lists above. Moved by S. F	orgie. Seconded by A. Und	lerhill. All in fav	vour. Carried.		
b. MD Admissions	Report	Dr. L. Stovel presented:							

Торіс	Summary Action by Whom Target Date	Status
c. Accreditation Update	Dr. R. Kearney and Dr. J. Rodger presented:	
4. Vice-Deans Research		
a. Clinical	 Dr. L. Richer provided update: Clinical trial management system is now live – training is being provided. Partnership for Research, Innovation and Health Systems will be released in early 2022. 	
5. Vice-Dean Faculty Affairs		
a. Update	Dr. D. Kunimoto provided update:	
b. Gender Pay Analysis/EDI Survey Results	Dr. H. Goez presented:	
c. GFC Update	 Dr. S. Persad provided update: Census being distributed to all students. The census is focus on demographics, equity, diversity and inclusiveness – was sent out November 15 and will be open until December 3. Results will be reviewed by the committee members – the committee is made up of representation from the Student Union, Graduate Students Association, The Black Graduate Students Association. The Dean of the Faculty of Indigenous Studies – brought forward the Indigenous Institutional Strategic Plan. Ring houses – will be moved to another location and will not be destroyed. Vaccine requirements were discussed at the last GFC meeting. 	
6. Other Business	None	
7. Announcements	Adjourned at 5:36pm	
Next Meeting	March 15, 2022	
Approved	March 15, 2022	

Faculty of Medicine & Dentistry – Faculty Council

Dean's Report





FoMD Executive Council

Greta Cummings Susan Lynch

November 10 2021







Working Groups Established

- Experiential Learning
- International
- EDI
- Indigeneity
- Academic Integrity
- Undergraduate
- Graduate
- Research
- HSERC/Simulation



Office of Education (Undergraduate & Graduate)

The following processes will be administered from the Office of Education in the College of Health Sciences without redundant processes within each Faculty:

- Academic discipline
- Accommodation issues
- Work-integrated and experiential learning coordination and enhancement



Office of Research (still TBD)

The following processes will be administered from the Office of Research in the College of Health Sciences without redundant processes within each Faculty. Recommended from our College ADRs:

- Research administration
- Facilitation & Support
- Researcher Development
- Technology Transfer, Commercialization, & Knowledge Mobilizations
- Research Strategy and Collaboration
- Facilities & Infrastructure



Timeline

- Office(s) ? approved Health Sciences Council of Deans Nov/Dec
- College governance Jan/Feb
- Recruit Office(s) Directors Jan/Feb
- Recruit office administration support March/Apr
- Process mapping across Faculties May/June
- Offices providing support July 1, 2022



Continue with College Development

Establishing

- International
- EDI
- Indigeneity
- CPE

New Business

Vice-Dean of Education Shirley Schipper, MD, CCFP, FCFP

Class of 2021 Fall Graduands for Approval

Bachelor of Medical Sciences (Dentistry) Bachelor of Science Dental Hygiene Certificate in Biomedical Research



Bachelor of Medical Sciences (Dentistry) Degree Class of 2021 Fall Graduands

BOIKO, Natalya CARREON, Kevin Alan CHOI, Janice CZYZ, Maria DE GOEIJ, Lou-ann ELLERBY, Keelan James FRADETTE, Sheldon KIM, Andy Seongju MICHAIEL, John OVIATT, Leland Dirk PARK, Jacob WEBSTER, Ethan WEIK, Kole



Bachelor of Science Dental Hygiene Class of 2021 Fall Graduands

MUDALIAR, Rita Radika WILLIAMS, Nicole Joanne



Certificate in Biomedical Research Class of 2021 Fall Graduands


ARAUJO, Gala Patricia BRAUN, Shelly CARR, Charlotte **CASHION, Jessica Lynne** HAGAN, Lois Nana Ama Afoa JHAJJ, Gaganpreet Singh **MOUKASKAS, Basel Maher**



MD Admissions Update

Dr. Laura Stovel





Overview of last Admissions cycle Planned change to Admission criteria

560 candidates 360 interviewers 150 volunteers 15 staff MD Admission Interviews: March 20-21, 2021

All interviews successfully completed via Zoom videoconferencing

Planning for same format for March 19-20, 2022

<u>lstovel@ualberta.ca</u>

MD Admissions Streams

Albertan Applicants

Application Year	Submitted Applications	Interviewed	Admitted
2021-2022	in progress		
2020-2021	1153	460	154
2019-2020	1045	453	149
2018-2019	918	439	163
2017-2018	928	450	154
2016-2017	997	460	150

Non-Albertan Applicants

Application Year	Submitted Applications	Interviewed	Admitted
2021-2022	in progress		
2020-2021	651	80	10
2019-2020	570	59	11
2018-2019	572	72	8
2017-2018	675	76	9
2016-2017	555	64	13

Indigenous Applicants

Application Year	Submitted Applications	Interviewed	Offered	Admitted
2021-2022	in progress			
2020-2021	28	20	12	8
2019-2020	25	16	13	9*
2018-2019	22	14	13	11**
2017-2018	17	11	10	6***
2016-2017	18	10	5	3

*Quota removed, admission offered to all eligible Indigenous candidates who have been recommended by the Indigenous Admissions Subcommittee (IAS)

**Decanal decision to offer admission to eligible Indigenous candidates, recommended by the IAS, above the quota of 5

***5 quota positions and 1 position through Alberta pool

Black Applicants

Application Year	Submitted Applications	Interviewed	Admitted
2021-2022	in progress		
2020-2021	80	29	6

First year with the Black Applicant Admissions Process.

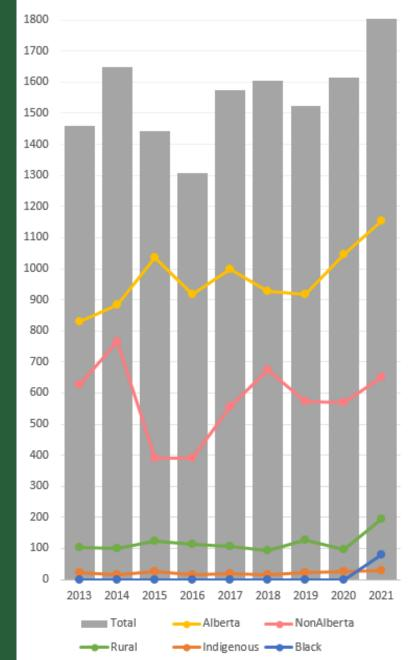
Rural Applicants

Application Year	Submitted Applications	Interviewed	Admitted
2021-2022	in progress		
2020-2021	194	192	39
2019-2020	99	95	23
2018-2019	139	108	33
2017-2018	90	73	26
2016-2017	104	76	22

Applications

		Application Year								
	2013	2014	2015	2016	2017	2018	2019	2020	2021	
Alberta	831	885	1036	916	997	928	918	1045	1153	
NonAlberta	627	764	391	391	555	675	572	570	651	
Rural	102	101	124	115	105	93	127	95	193	
Indigenous	21	14	27	14	18	17	22	25	28	
Black	nd	nd	nd	nd	nd	nd	nd	nd	80	
Total	1458	1649	1441	1308	1573	1604	1523	1615	1804	

#APPLICANTS



C2025 Entering Class Statistics

Entering Class Degrees

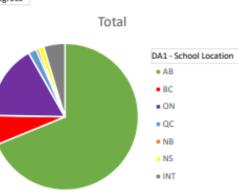
Bachelor Degree Schools	#Degrees
AB	
Concordia University of Edmonton	2
Grant MacEwan University	4
Mount Royal University	2
The King's University	1
University of Alberta	59
University of Calgary	43
University of Lethbridge	6
BC	
Thompson Rivers University	2
Trinity Western University	1
University of British Columbia	8
ON	
McMaster University	3
Queen's University	4
University of Guelph	2
University of Ottawa	1
University of Toronto	9
University of Victoria	1
University of Western Ontario	8
QC	
McGill University	3
NB	
University of New Brunswick	1
NS	
Dalhousie University	2
INT	
Arizona State University	1
Carthage College	1
College of the Holy Cross	1
Columbia University	1
Oglethorpe University	1
Princeton University	1
University of California - Berkeley	1
University of Wisconsin-Milwaukee	1
Grand Total	170

Bachelor Degree	#Degrees	Gradua
Bachelor of Arts	8	AB
Bachelor of Arts and Science	1	Univ
Bachelor of Commerce	1	Unive
Bachelor of Community Rehabilitation	1	BC
Bachelor of Education	1	Simo
Bachelor of Management and Organizational Studies	1	Univ
Bachelor of Science	113	ON
Bachelor of Science-Engineering	6	Laure
Bachelor of Science-Health Sciences	10	Quee
Bachelor of Science-Kinesiology	12	Univ
Bachelor of Science-Medical Sciences	5	Univ
Bachelor of Science-Nursing	6	QC
Bachelor of Science-Pharmacy	5	McGi
Grand Total	170	Polyt
		Unive
DA1 - Degree	(Multiple Items)	NS
		Dalh
Bachelor Degree School Province	#Degrees	INT
AB	117	Arizo
BC	11	Dartr
ON	28	Unive
QC	3	Grand 1
NB	1	
NS	2	Gradua
INT	8	Doctor
Grand Total	170	Doctor
		Maitris
DA1 - Degree		Master
HDaaraa a		Master
#Degrees		Master
Total		Master
		Master
DA1 - School Los		Master

Graduate Degree Schools	#Degrees
AB	
University of Alberta	4
University of Calgary	6
BC	
Simon Fraser University	1
University of British Columbia	1
ON	
Laurentian University	1
Queen's University	1
University of Toronto	2
University of Western Ontario	1
QC	
McGill University	1
Polytechnique Montreal	1
Universite Laval	2
NS	
Dalhousie University	1
INT	
Arizona State University	1
Dartmouth	1
University of California - San Francisco	1
Grand Total	25
Graduate Degree	#Degrees
Doctor of Pharmacy	1
Doctorat en medecine dentaire	1
Maitrise en administration des affaires	1
Master of Biomedical Technology	2
Master of Business Admin	1
Master of Kinesiology	1
Master of Legal Studies	1
Master of Public Health	5
Master of Science	11
Master of Science-Applied	1

Grand Total

25



Entering Class Data

	Albe	rta	NonAlb	ertan	Indiger	nous	Rur	al	Blac	:k	All Acce	epted
	Students	154	Students	10	Students	8	Students	39	Students	6	Students	164
	Male	62	Male	2	Male	3	Male	12	Male	1	Male	64
	Female	92	Female	8	Female	5	Female	27	Female	5	Female	100
Age	Max	39.81	Max	33.10	Max	24.44	Max	32.04	Max	31.65	Max	39.81
	Average	24.54	Average	27.12	Average	22.95	Average	24.40	Average	26.53	Average	24.69
	Median	23.50	Median	26.71	Median	22.64	Median	23.51	Median	25.38	Median	23.65
	Mode	22.61	Mode	#N/A	Mode	#N/A	Mode	#N/A	Mode	#N/A	Mode	22.61
	Min	21.50	Min	22.98	Min	22.00	Min	21.96	Min	23.46	Min	21.50
cGPA	Max	4.00	Max	3.96	Max	4.00	Max	4.00	Max	3.89	Max	4.00
	Average	3.85	Average	3.85	Average	3.79	Average	3.82	Average	3.67	Average	3.85
	Median	3.92	Median	3.94	Median	3.89	Median	3.87	Median	3.59	Median	3.92
	Mode	4.00	Mode	3.95	Mode	4.00	Mode	3.99	Mode	3.56	Mode	4.00
	Min	3.33	Min	3.57	Min	3.35	Min	3.35	Min	3.51	Min	3.33
MCAT	Max	131.00	Max	130.50	Max	128.75	Max	131.00	Max	129.50	Max	131.00
	Average	128.57	Average	129.43	Average	127.56	Average	128.16	Average	127.63	Average	128.62
	Median	128.75	Median	129.63	Median	127.50	Median	128.25	Median	127.50	Median	128.75
	Mode	129.25	Mode	130.25	Mode	128.25	Mode	129.25	Mode	#N/A	Mode	129.25
	Min	125.00	Min	128.00	Min	125.75	Min	125.00	Min	125.75	Min	125.00
Personal Activities	Max	26.50	Max	22.50	Max	19.50	Max	25.00	Max	22.00	Max	26.50
	Average	16.94	Average	18.50	Average	11.81	Average	16.19	Average	20.17	Average	17.03
	Median	17.00	Median	18.50	Median	11.25	Median	16.00	Median	21.25	Median	17.00
	Mode	17.00	Mode	20.50	Mode	8.50	Mode	17.00	Mode	21.50	Mode	17.00
	Min	5.00	Min	14.50	Min	5.00	Min	8.50	Min	17.00	Min	5.00
Interview	Max	28.75	Max	26.25	Max	26.25	Max	28.13	Max	28.13	Max	28.75
	Average	23.69	Average	24.69	Average	20.94	Average	23.57	Average	26.04	Average	23.75
	Median	23.75	Median	24.69	Median	21.88	Median	23.13	Median	26.56	Median	23.75
	Mode	23.13	Mode	25.63	Mode	21.88	Mode	23.13	Mode	27.50	Mode	23.13
	Min	15.00	Min	23.13	Min	15.00	Min	15.00	Min	23.13	Min	15.00
CASPer	Max	2.22	Max	1.93	Max	2.22	Max	1.70	Max	0.18	Max	2.22
	Average	0.37	Average	0.55	Average	0.34	Average	0.16	Average	-0.08	Average	0.38
	Median	0.12	Median	0.31	Median	0.11	Median	0.00	Median	0.08	Median	0.12
	Mode	0.00	Mode	#N/A	Mode	#N/A	Mode	0.00	Mode	0.18	Mode	0.00
	Min	-1.57	Min	-1.00	Min	-0.59	Min	-0.66	Min	-0.74	Min	-1.57

MCAT

- The MCAT is one of our Admission criteria
- It is a calendar requirement
- Concern: the MCAT disadvantages certain groups related to socioeconomic status, geography, culture, language

MCAT


 In response to this concern, this year the MD Admissions Committee voted to proceed with implementing a flat threshold for the MCAT for the 2022-2023 application cycle

MCAT

- This change will allow greater attention to other aspects of individuals' applications
- We anticipate that this will create opportunities for applicants and promote diversity in our medical school class



Leading with Purpose.



ACCREDITATION '22 UPDATE November, 2021





Mock Accreditation is **February 7-9, 2022**

Full Site Visit will be in 2 parts Virtual Visit: October 16-19, 2022 Follow Up (In Person): November 28-29

Data Collection Instrument (DCI)

- 12 Standards, 96 Elements, 446 questions
 - Half of the elements have already been reviewed by sub-committees
 Still waiting for information for 10 elements; the rest are ready to review

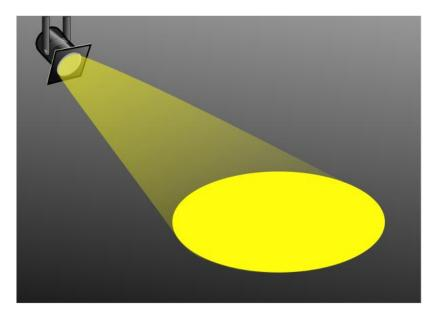


Medical School Self-Study (MSS)

- Steering Committee & 6 Sub-Committees have been meeting every month to review data and evaluate it against the CACMS standards
- Committees make CQI recommendations which are fed back to the MD Program & FoMD for action



Quality Improvement & Purpose of Accreditation



- Purpose of accreditation is to demonstrate that the education program that culminates in the MD degree meets reasonable, generally accepted, and appropriate national standards for educational quality
- CACMS is moving towards a focus on continuous quality improvement through the accreditation process



CACMS & LCME

From the AFMC's recent Report to Partners:

The decision was made to implement separate processes going forward in which the Committee on Accreditation of Canadian Medical Schools (CACMS) will assume independent accreditation of Canadian medical education programs and the Liaison Committee on Medical Education (LCME) will continue to accredit medical education programs in the United States.

The LCME accreditation of Canadian medical schools will cease on June 30, 2025.



Spotlight on Standard 12

Medical Student Health Services, Personal Counseling, and Financial Aid Services

Element 12.1 - ensures the medical school provides its medical students with effective financial aid and debt management counseling and has mechanisms in place to minimize the impact of direct educational expenses (i.e., tuition, fees, books, supplies) on medical student indebtedness.

Element 12.3 - ensures an effective system of personal counseling for medical students that includes programs to promote their well-being and to facilitate their adjustment to the physical and emotional demands of medical education.

Element 12.8 - A medical school has policies in place that effectively address medical student exposure to infectious and environmental hazards

Other Topics Include:

- -Tuition Refunds
- -Personal Counseling
- -Student Access to Health Services
- -Access to Health/Disability Insurance
- -Immunization Requirements





Did you know?

Human Blood or Body Fluid Exposure Protocol

reviewed and approved by MDCPC on October 21, 2021

The protocol outlines the steps that must be followed by medical students in the event of human blood/body fluid exposure (HBBFE). Students are also encouraged to consult their HBBFE card for quick access to this information.

The protocol supports accreditation standard 12.



Accreditation '22 Website

Your one stop shop for all accreditation-related information.

https://www.ualberta.ca/medicine/programs/md/accreditation/index.html



Questions about Accreditation?

Please contact Dr. Joanne Rodger, Director, Program Quality & Accreditation (joanne.rodger@ualberta.ca)



Vice Dean Faculty Affairs – Update

Department Chair Searches & Reviews

Department of Psychiatry (Search)	Completed
Department of Surgery (Review)	Completed
Department of Family Medicine (Search)	Closing Date: November 30, 2021
Department of Physiology (Search)	Town Hall – December 2021 First Committee Meeting December 2021
Department of Emergency Medicine (Review)	January 2022



Gender Pay Analysis Oct 2020

Demographics – by Rank

Characteristic	Ν	Assistant, N = 109 ¹	Associate, N = 228 ¹	Professor , $N = 288^{1}$
Sex	625			
Male		47 (43%)	123 (54%)	208 (72%)
Female		62 (57%)	105 (46%)	80 (28%)
Age	625	38 (36, 41)	49 (46, 54)	58 (53, 63)
Status	625			
Leave With Pay	/	5 (4.6%)	3 (1.3%)	13 (4.5%)
Active		104 (95%)	225 (99%)	275 (95%)
PhD	625	34 (31%)	70 (31%)	120 (42%)
MD	625	82 (75%)	163 (71%)	177 (61%)
MD-PhD	625	9 (8.3%)	11 (4.8%)	24 (8.3%)
AMHSP	625	73 (67%)	93 (41%)	107 (37%)
¹ n (%): Median (IO	R)			

¹ n (%); Median (IQR)

Demographics by Gender

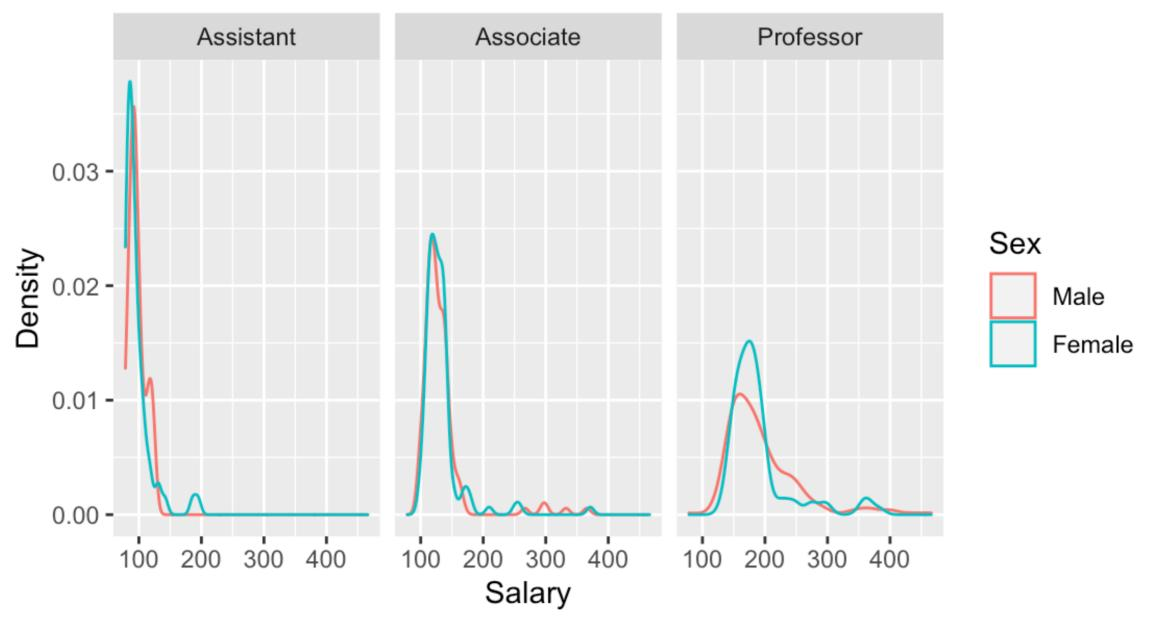
Characteristic	Ν	Male , N = 378 ¹	Female , N = 247 ¹
Age	625	53 (46, 60)	50 (43, 57)
Rank	625		
Assistant		47 (12%)	62 (25%)
Associate		123 (33%)	105 (43%)
Professor		208 (55%)	80 (32%)
Status	625		
Leave With Pay		8 (2.1%)	13 (5.3%)
Active		370 (98%)	234 (95%)
PhD	625	142 (38%)	82 (33%)
MD	625	254 (67%)	168 (68%)
MD-PhD	625	32 (8.5%)	12 (4.9%)
AMHSP	625	147 (39%)	126 (51%)

¹ Median (IQR); n (%)

Salary by Age Organized by Rank

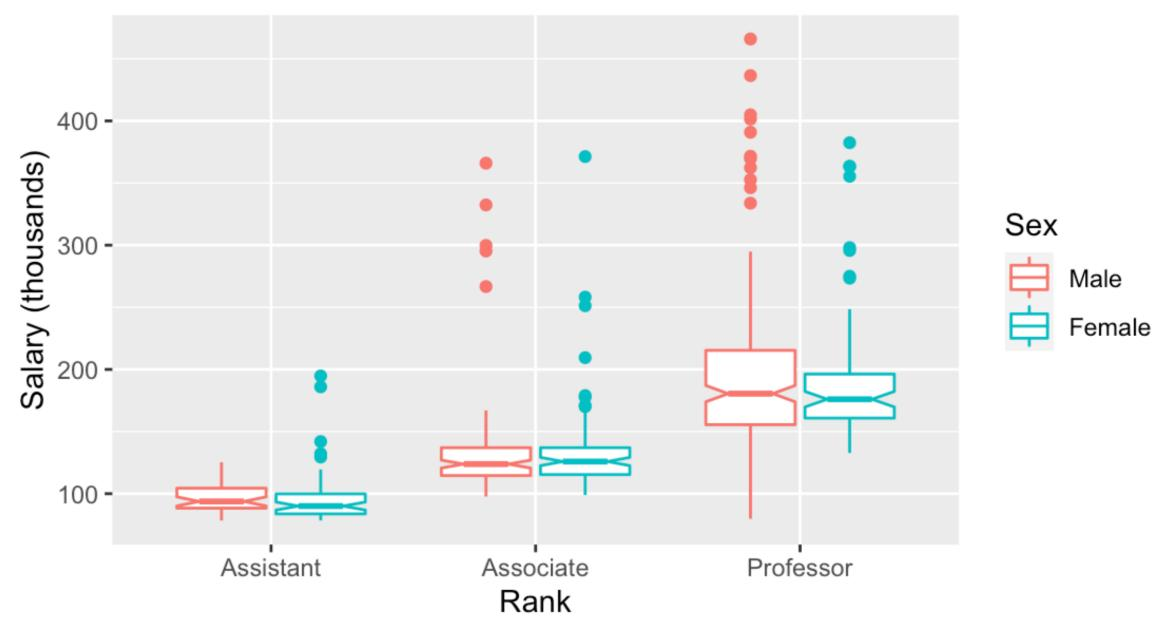


Density Plot of Salary Organized by Rank



Salary by Rank

Male versus Female



Characteristic	Beta	95% Cl ¹	p-value	
Age	2.8	2.2, 3.3	<0.001	
Rank				
Assistant				
Associate	7.3	-3.8, 18	0.2	
Professor	46	33, 60	<0.001	
Sex				
Male				
Female	-0.91	-7.9, 6.1	0.8	
¹ CI = Confidence Interval				

No gender pay gap was identified with either the unadjusted analysis or adjusted analysis.

Salary by Sex (unadjusted)

400

Controlling for age and rank, the coefficient of salaries for females was of -0.91 (i.e. \$910 less) with a wide confidence interval that includes 0 and p-value = 0.8.

EDI Survey Results

Rubric	UofA	FoMD	STATs Canada-Alberta 2016
Gender Identity and			
sexual orientation			
Women	61.8	67.8	
Man	37.3	30.6	
Gender fluid non binary	1.1		
Another gender identity	0.5		
Asexual	4.0	3.7	
Bisexual	4.3	2.9	
Gay	2.4	1.3	
Queer	1.9		
Lesbian	1.4		
Two spirit	0.3		
Another	0.4		

Visible Minority	22.8	24.5	26
Arab	4.9	5.8	1.4
Black	12	7.9	3.3
Chinese	32.1	29.2	4
Filipino	6.7	9.7	4.2
Japanese	3.4	4.7	0.3
Korean	1.9	X	0.5
Latin American	8.5	9.0	1.4
South Asian	20.7	21.7	5.8
Southeast Asian	3.8	X	1.1
West Asian	4.9	4.2	0.5
Another	6.1	6.9	0.2
**			
Persons with disability	4.9	3.9	25-44Y
			M 4.7 F6.4
Chronic conditions	55.9	55	45-64
			M15.2 F17.6
Mental health challenges	45.8	49	65-74
			M30.5 F28.7
Country of birth			
Canada	66	61.7	
Other	34	36.3	

Indigenous identification	3.2	2.4	6.5
			First Nations (North American Indian) single
From Canada	86.9	82.1	identity
From US or other	13.1		3.4
First Nation (status or non-	38.8	47.8	First Nations single identity (Registered or Treaty
status)			Indian)
Metis	64.5	47.8	2.8
Inuk (Inuit) within Canada		X	First Nations single identity (not a Registered or
			Treaty Indian)
			0.6
			Métis single identity
			2.9
			Inuk (Inuit) single identity
			0.1
			Multiple Aboriginal identities
			0.1
			Aboriginal identities not included elsewhere
			0.1

First language			
English	70	68.3	
French	3.1	2.1	

FoMD response rate-53%, >1200 responders; 4th from bottom Categories with fewer than 10 responders were suppressed STATs Canada 2016 (coming up May 2021) Disability-STATs Canada: activity limitation or participation restriction associated with physical or mental or health problem expected>6 months ** Visible Minority, Alberta 2016 https://www150.statcan.gc.ca/